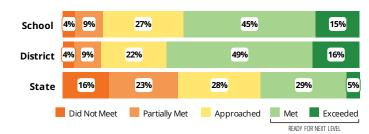
WASHINGTON JR HIGH SCHOOL

FAST FACTS 59.4% ready for next level State Avg 24 average class size 88% teacher retention State Avg. 617 students

Academic Success

All Illinois students in grades 3-8 take the PARCC assessment each year. High school students take the PARCC in specific Math or English Language Arts (ELA) courses.



Success by Student Group

This display shows PARCC performance levels for each student group. No data is shown for groups with fewer than 10 students.

White	3% 8%	28%		45%				17%		
Black	16%		37%			23%		21%	2%	
Hispanic	10%	17%		35%			31%		7%	
Low Income	13%	24%	6	3	2%		24%		7%	
English Learners	Fewer than 10 students									
With Disabilities	26	26%		33%			33%		5% 2%	
	Did Not N	/leet	Partially I	Vlet 🗾 /	Approa	ched	Met READY FO	Exce	eded	

Student Characteristics

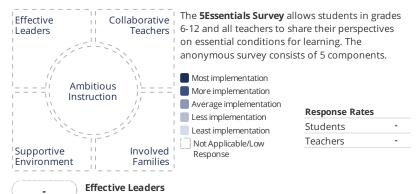
White	73%	Low Income				
Black	5%	English Learners				
Hispanic	9%	With Disabilities				
Asian	7%	Homeless				
American Indian	0%					
Two or More Races	4%					
Pacific Islander	0%					

District: NAPERVILLE CUSD 203

Principal: Mr.Jon Vogel Superintendent: Mr.Daniel Bridges

School Environment

Grades: 5-8



Do principals and teachers implement a shared vision for success?

Collaborative Teachers

Do teachers collaborate to promote professional growth?

Ambitious Instruction

Are the classes challenging and engaging?

Supportive Environment

Is the school safe, demanding, and supportive?

Involved Families

Does the entire staff build strong external relationships?

Student Attendance and Mobility

Attendance Rate

Rate at which students are present at school, not including excused or unexcused absences

Chronic Truancy Rate

15%

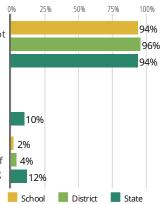
1%

13% 2%

Percentage of students who have been absent without valid reasons for 5% or more of regular school days

Student Mobility

Percentage of students who transfer in or out of the school during the school year, not including graduates



WASHINGTON JR HIGH SCHOOL

School Highlights

Academic Courses

8th Grade Algebra, Band, Bilingual Programs/Courses, Bilingual Support, Character Counts, Choir, Gifted and Talented Programs, Orchestra, Spanish I, Summer School

Career Development Courses and Programs

Track & Field, Girl's Volleyball, Intramural Sports

District Finance

Instructional Spending per Pupil includes only the activities directly dealing with the teaching of students or the interaction between teachers and students.



Operational Spending per Pupil includes all costs for overall operations in this school's district, including Instructional Spending, but excluding summer school, adult education, capital expenditures, and long-term debt payments.



Other Programs and Activities

Health Education Courses

Physical Education, Heath and Wellness

Art Club, Career Education Events, Chess Club, Drama/Theatre, Forensics/Speech Teams, Homework Club, Literary Magazine, Math Club, Music Club, Newspaper, Parent Associations, Reading Clubs, Tutoring Program, Yearbook Club

School Personnel Resources

Librarian/Media Specialist, Paraprofessional, Reading Specialist, School Guidance Counselor, School Psychologist, School Social Worker, Special Education Teacher, Speech Language Pathologist-non teaching

Boy's Basketball, Boy's Cross Country, Boy's Football, Boy's Track & Field, Boy's Wrestling, Girl's Basketball, Girl's Cross Country, Girl's

Educator Measures

This school has had **3 principal(s)** over the past 6 years. In the last three years, an average of **88% of teachers** return to this school each year.

School Awards

Facilities

Athletics

FOR MORE INFORMATION

Visit <u>IllinoisReportCard.com</u> to see additional details about each item of information for this school. There you will find charts spanning multiple years, detailed explanations, resources, more of the school's programs and activities, and powerful tools that let you dig deeper into data. Most of this data has been collected by ISBE from school districts through data systems. Some information, such as the School Highlights, is entered directly by principals and can be updated throughout the year.